

Project Name: \_\_\_\_\_

Location: \_\_\_\_\_ Item #: \_\_\_\_\_ Qty: \_\_\_\_\_

Model:

# **BEER TOWER DISPENSERS - SINGLE TOWER**



#### **ELECTRIC** ·

115V / 60Hz / 1Ph (230V / 50-60Hz / 1Ph is available as an option) 6' (2m) NEMA 5-15P cord set inculded

NEMA 5-15P

**3RD PARTY APPROVALS** 









Intertek Certified to ANSI NSF 7

Certified to ANSI UL 471 Zero Ozone Depletion Potential DOE 2017 Compliant

### MAXX COLD WARRANTY (USA / CANADA) -

Intertek

Contact Maxx Cold for warranty statement at TechnicalServices@TheLegacyCompanies.com or 877.368.2797 Maxx Cold X-Series Beer Tower Dispeners feature a sanitary stainless steel top and exterior for durability and easy cleaning. Forced air refrigeration system distributes cold air evenly to keep contents cooled. A standard 3-inch polished stainless steel draft tower dispenser is mounted to the top center counter and is cooled by continuous cold air circulation to maintain tap temperature that reduces foam when dispensing.

# FEATURES AND CONSTRUCTION —

- Constructed of stainless steel exterior and white powdercoated interior
- Stainless steel interior floor plate
- 3" (77mm) diameter stainless steel insulated beer tower
- Locking door(s) with wasy to grip recessed door handles
- Equipped with four (4) swivel casters (two with brakes)
- Solid state digital control system
- LED temperature display
- Equipped with integrated condensate evaporator therefore no drain line connection is needed
- Urethane foam insulated walls and doors
- Front-breathing refrigeration system

# NET STORAGE CAPACITY (Cu Ft / L & Kegs) ------

MXBD24-1SHC	7.2 Cu Ft (204 L) / 1 Keg
MXBD48-1SHC	10.5 Cu Ft (297 L) / 2 Kegs
MXBD60-1SHC	14.2 Cu Ft (402 L) / 2 Kegs

#### TEMPERATURE ———

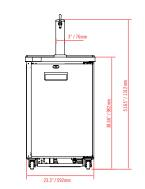
Solid-state controls and forced-air system deliver consistent, easily adjustable temperature performance

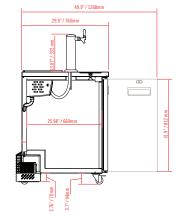
# \* MAXX COLD X-series

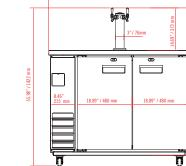
# **BEER TOWER DISPENSERS - SINGLE TOWER**

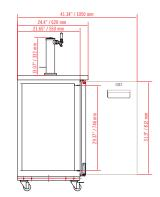
FRONT VIEW

SIDE VIEW



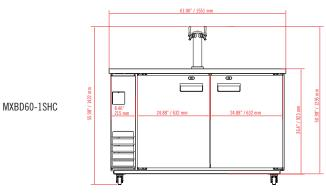







MXBD48-1SHC

MXBD24-1SHC





47.44" / 120



MODEL	EXTERNAL Dimensions	NET Capacity	HOLDING Temperature Range	AMP Draw	SHIPPING Weight	REFRIGERANT AND CHARGE SIZE	DOORS / TOWERS / TAP FAUCETS	ELECTRICAL
MXBD24-1SHC	23.3" x 29.9" x 51.65" (592 x 760 x 1312 mm)	7.2 Cu Ft (204 L)	33°F to 41°F (1°C to 5°C)	2.2A	161 lbs (73 kg)	R-600a 2.82 oz (80 g)	1/1/1	115V / 60Hz / 1Ph
MXBD48-1SHC	47.5" x 24.4" x 55.98" (1205 x 620 x 1422 mm)	10.5 Cu Ft (297 L)	33°F to 41°F (1°C to 5°C)	3.0A	264 lbs (120 kg)	R-290a 3.88 oz (110 g)	2/1/2	115V / 60Hz / 1Ph
MXBD60-1SHC	61.06" x 24.4" x 55.98" (1247 x 620 x 1422 mm)	14.2 Cu Ft (402 L)	33°F to 41°F (1°C to 5°C)	3.0A	302 lbs (137 kg)	R-290a 3.88 oz (110 g)	2/1/2	115V / 60Hz / 1Ph

### INSTALLATION ·

• Shorter caster options are available to lower the overall height of the unit to satisfy ADA or other low profile requirements

6.94" / 925 mm 50.98" /

- It is suggested that your beer distributor hook up this appliance initially for proper dispensing, and explaining needed sanitation/cleaning procedures
- Operation requires CO2 tank and regulator (not included)

Due to periodic changes in designs, methods, procedures, policies and regulations, the specifications contained in this document are subject to change without notice. While we exercise good faith efforts to provide information that is accurate, we are not responsible for errors or omissions in information provided or conclusions reached as a result of using the specifications. By using the information provided, the user assumes all risks in connection with such use.