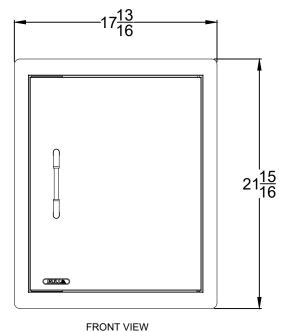


WWW.BULLBBQ.COM

SPEC SHEET OUTLINE ITEM # 89975 DESCRIPTION VERTICAL SINGLE DOOR RIGHT HINGE

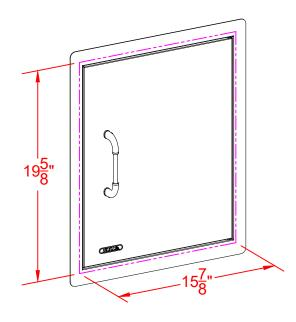
_[−1 <mark>15</mark> OD		15 $\frac{3}{8}$ OUTSIDE EDGE	-
1	-	0	
		TOP VIEW	



NOTES:

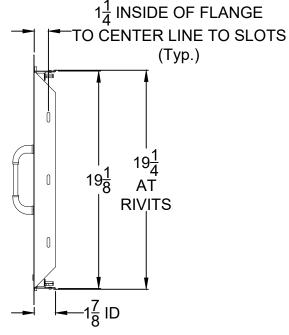
- 1) ALL DIMENSIONS ARE IN INCH UNITS
- 2) REFER TO PERSPECTIVE VIEW FOR INSTALLATION CUTOUT DIMENSIONS.
- 3) REFER TO TOP OF PAGE FOR PART INFORMATION
- 4) PAGES 2 4 FOR WARRANTY POLICY

REPLACEMENT PARTS LIST				
DWG ITEM#	PART#	DESCRIPTION	QTY	
1	16572	SS DOOR HANDLE	1	
2	16515	HANDLE SET SCREW	1 SET	
3	16548	DOOR MAGNET	2	



PERSPECTIVE VIEW

WITH INSTALLATION CUT OUT DIMENSIONS



RIGHT SIDE VIEW