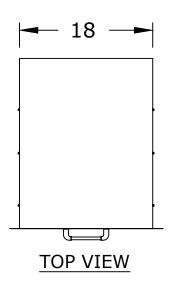
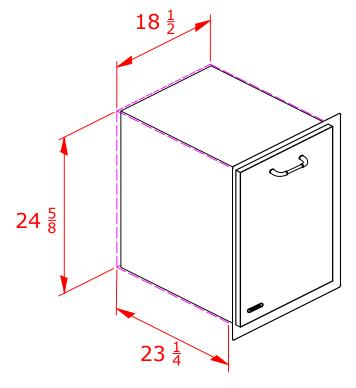
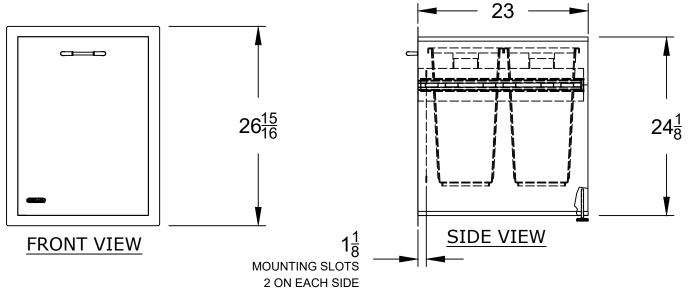


DOUBLE PULL-OUT TRASH/RECYCLE DRAWER **SPEC SHEET** ITEM # 56935





PERSPECTIVE VIEW WITH INSTALLATION CUT OUT DIMENSIONS



NOTES:

- 1) ALL DIMENSIONS ARE IN INCH UNITS
- 2) REFER TO PERSPECTIVE VIEW FOR INSTALLATION CUTOUT DIMENSIONS.