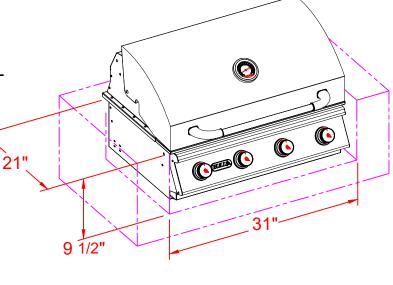
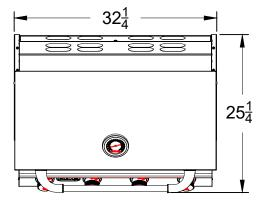


SPEC SHEET OUTLINE ITEM# 26038 LP & 26039 NG **DESCRIPTION - OUTLAW GRILL**

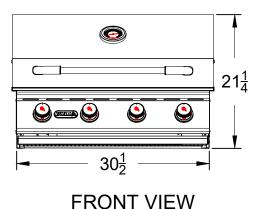


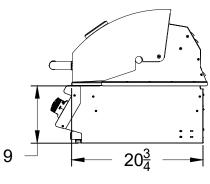


PERSPECTIVE VIEW WITH INSTALLATION

CUT OUT DIMENSIONS

TOP VIEW





RIGHT SIDE VIEW

NOTES:

- 1) ALL DIMENSIONS ARE IN INCH UNITS
- 2) REFER TO PICTORIAL VIEW FOR INSTALLATION CUTOUT DIMENSIONS.